

## Introducing The State of Software

The B2B software landscape is constantly evolving. As the world's largest software marketplace, we have a direct lens into what's happening in real-time from real user reviews, website traffic, product and category insights, and more.

Analysts on the Market Research team are stewards of G2's taxonomy, constantly studying the marketplace to ensure it's the best possible reflection of the realities that exist in the marketplace for software buyers. It's always moving, and so are we.

We're proud to share the inaugural State of Software Report - a window into what's happening in software – and share these insights for all. Our quarterly report will be your guide on what's trending: the software categories emerging, growing fastest, as well as the trends with vendors and products within those markets.

In this first edition, we're looking back over the past year to showcase where innovation is happening and give vendors, investors, and buyers a window into where these key software markets are headed.



**Chris Voce** 

VP, Market Research @ G2

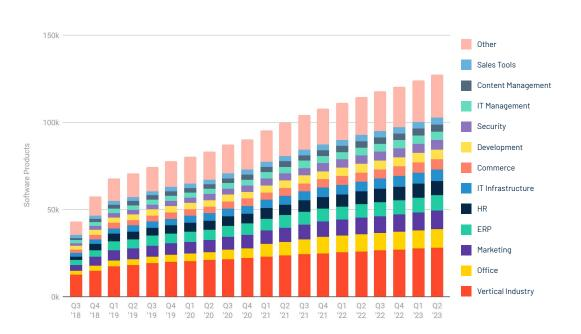


- Introducing The State of Software
- Data & Insights from the World's Largest Software Marketplace
- **06** Al Fuels Software Marketplace Growth
- The Al Landscape
- 12 The Design Landscape
- 15 The HR Landscape
- 18 The Marketing Landscape
- The Security Landscape
- Rising Stars: Fastest Growing New Categories
- Takeaways
- Methodology

# Data & Insights from the World's Largest Software Marketplace

## B2B software is growing at an average rate of 7% per quarter

#### Number of software listings on the G2 marketplace 2018-2023



Over the past five years, the software industry has seen explosive growth driven by increased digital reliance across industries, the widespread adoption of cloud computing and SaaS, and notably, the leaps in Al and ML.

Software has become a linchpin of modern business, with Al storming onto the scene - driving unparalleled innovation across all categories of software.





## Vendors are racing to deliver Al software

Fastest-growing software markets by new product growth

## YoY percentage increase Software market **Artificial Intelligence 39**% Design 17% HR 14% Marketing 14% Security 14%

<u>Al</u> experienced the fastest growth across all 26 high-level software markets on G2 — more than 2x growth of the second-fastest growing market (<u>Design</u>).

In total, Al categories gained 643 new products between Sept. 1, 2022 and Sept. 1, 2023.





ΔΙ



Design



Marketing



HR



Security

## The Al Landscape

Al technology has boomed over the past year, since the launch of ChatGPT at the end of 2022. Everything from CRMs to finance technology has been injected with generative Al capabilities.

The solutions that will stick will be those that drive significant and tangible business value - from cost reduction to revenue growth."

#### **Matthew Miller**

Principal Analyst, Al, Automation & Analytics

**21** 

Total Al categories

1,078

Total Al vendors

1,232

Total Al products

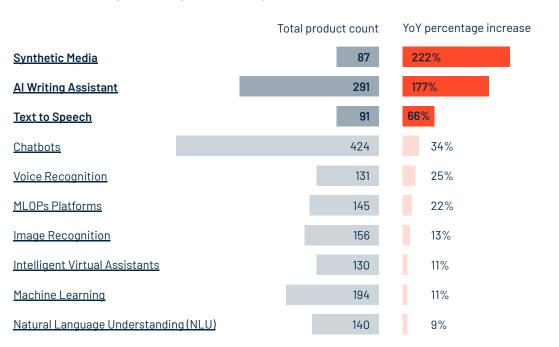
37,823

Total Al reviews





## 10 fastest-growing AI categories



While the energy of Al vendors to date has been primarily directed into generating <u>Al Chatbots</u>, content creation categories are at the heart of today's meteoric Al growth.

Synthetic Media, Al Writing Assistants, and Text to Speech are leading the charge, as business users look for ways to supercharge their writing, image creation, and more — and these tools are providing fast, efficient ways to do so.

Source: G2 data

<sup>&</sup>quot;Percent increase" calculates how much the category grew between Sept. 1, 2022 and Sept. 1, 2023, based on new product profiles created on G2 and added to the category in that timeframe.

## Al Product Insights • Most Visited New Products

Rank	Product	Main Category
1	Midjourney	Al Image Generators
2	<b>S</b> ChatGPT	Al Chatbots Software
3	DALL·E 2	<u>Al Image Generators</u>
4	Stable Diffusion	<u>Al Image Generators</u>
5	ContentBot.ai	<u>Al Writing Assistants</u>
6	Hour One	<u>Al Video Generation</u>
7	Nibble	<u>Chatbots</u>
8	GitHub Copilot	Al Code Generation
9	cs Chatsonic	Al Chatbots Software
10	PerfectEssayWriter	Al Writing Assistants

What emerging AI products are attracting the most attention from buyers?

Midjourney, ChatGPT, and DALL·E 2 come out on top as the most visited new Al products — helping users create stunning images, write faster, and more.

Synthetic Media tools are trending, with Allmage Generation and Chatbot products experiencing the most buyer traffic.



## The Design Landscape

The evolving content supply chain continues to pose major challenges for businesses. Unable to meet the demand for high quality, relevant, and engaging content, new design tools – many of them Al-enabled – are emerging to help streamline the design process and drive efficiencies within organizations."

#### **Priya Patel**

Sr. Research Analyst

**32** 

Total Design categories

1,661

Total Design vendors

2,040

Total Design products

109,195

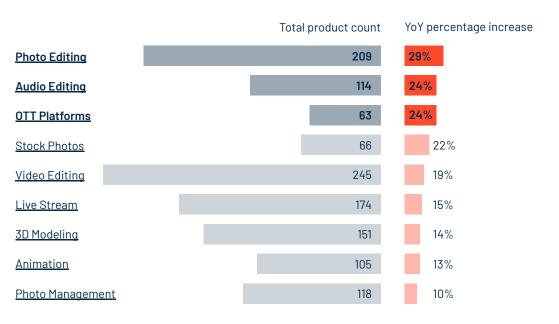
Total Design reviews





## Design Category Insights • Demand to streamline design process creates surge in editing tools

## 9 fastest-growing Design categories



As the demand for visual content accelerates, so does the growth of <a href="Design">Design</a> categories focused on helping buyers generate, automate, and share this content.

Editing tools in particular are experiencing a surge, with <u>Photo Editing</u>, <u>Audio Editing</u>, and <u>Video Editing</u> all appearing in the top 9 fastest-growing Design categories.

Source: G2 data.

<sup>&</sup>quot;Percent increase" calculates how much the category grew between Sept. 1, 2022 and Sept. 1, 2023, based on new product profiles created on G2 and added to the category in that timeframe.

## **Design Product Insights • Most Visited New Products**

Rank		Main Category
1	vidyo-ai	<u>Video Editing</u>
2	€ Pacdora	3D Painting
3	<b>⋈</b> IX O	Other Design
4	Firefly	Photo Management
5	REC GO	Live Stream Broadcasting
6	STOCKIMG.AI	Stock Photos
7	Wondershare Virbo	<u>Video Editing</u>
8	roomvu™	Other Video
9	<b>⊗</b> Evoto	Photo Editing
10	Alight Motion)	<u>Video Editing</u>

The most popular <u>Design</u> products are injected with AI, as designers utilize AI as a capability — rather than a solution — to boost design process efficiency. Whether these tools help users with design inspiration, collaboration, or editing, they are reducing the time it takes content to reach its audience.

With this demand for using AI to simplify and streamline design, Video.ai – an AI-powered content repurposing platform – emerges as the most most visited new Design product.



## The Human Resources Landscape

As businesses increasingly look to recruit qualified candidates and retain them with improved employee experiences, their tech stacks reflect this with solutions focused on perks and wellness."

While Al opportunities abound, real-world applications of Al in HR software today."

potential legal restrictions and privacy concerns are limiting opportunities for



Total HR categories

3,827

Total HR vendors

4,199

Total HR products

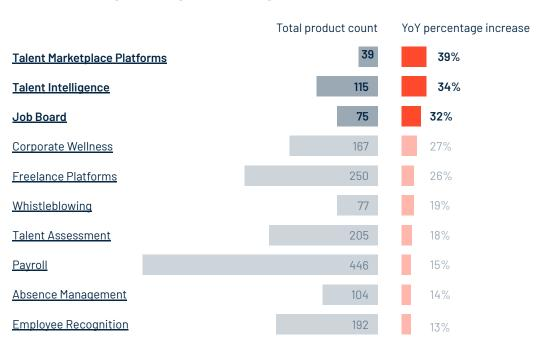
212,565

Total HR reviews



# HR Category Insights • Employee retention & attraction tools top HR's priority list

### 10 fastest-growing HR categories



Smart job growth – focused on quality, not quantity – is the name of the game in the <u>HR</u> industry.

Helping HR leaders cater to this approach, <u>Talent Marketplace Platforms</u> are experiencing the fastest growth across HR software categories — increasing development opportunities algorithmically. <u>Talent Intelligence</u> tools also get a boost, bringing a range of new Al tools and psychometric assessments to ensure users get the "right fit" for jobs the first time.

<sup>&</sup>quot;Percent increase" calculates how much the category grew between Sept. 1, 2022 and Sept. 1, 2023, based on new product profiles created on G2 and added to the category in that timeframe. See methodology in appendix for more details.

## **HR Product Insights • Most Visited New Products**

Rank	Product	Main Category
1	wellfound:	Job Search Sites
2	SunFish orkplaze	Core HR
3	GLOBAL EXPANSION	Employer of Record (EOR)
4	xolo	Freelancer Management
5	nivati	<u>Corporate Wellness</u>
6	CONFIRM	Performance Management
7	Shield <mark>byte</mark> LMS	Corporate Learning Management Systems
8	team <b>ohana</b>	Workforce Management
9	∑Ž7 wellbees	<u>Corporate Wellness</u>
10	nlli 🔥	Learning Experience Platforms (LXP)

The professional and personal health aspects of Employee Experience (EX) is a key interest among HR software buyers.

After startup specialist Wellfound, EX offerings like Nivati, Confirm, ShieldByte LMS, TeamOhana, and Wellbees are receiving strong attention from G2 visitors.



## The Marketing Landscape

In the Marketing landscape, we're seeing more products embracing merging solutions to become 'one stop shops' for the consumer.

The increasing popularity of these products is due to the marketer's ability to seamlessly focus on multiple segments and channels."

#### Victoria Blackwell

Research Principal, Marketing & Digital Advertising



Total marketing categories

5,876

Total marketing vendors

6,359

Total marketing products

363,279

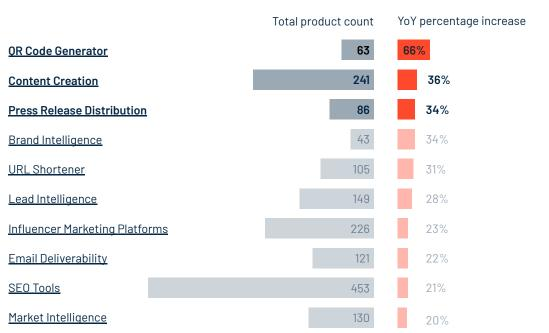
Total marketing reviews





# Marketing Category Insights • Marketers demand tools to better understand and engage with buyers across channels

## 10 fastest-growing Marketing categories



Understanding the needs and intent of buyers is pivotal to marketing effectiveness. Knowing their mobile habits and having the ability to create an ideal mobile experience has been a constant and increasing shift as well.

With these mandates in mind, the fastest-growing <u>Marketing</u> categories represent those focused on securing assets and information faster - for either the consumer or the vendor - with <u>QR Code Generator</u> tools seeing the fast growth - 66% over the past year.

<sup>&</sup>quot;Percent increase" calculates how much the category grew between Sept. 1, 2022 and Sept. 1, 2023, based on new product profiles created on G2 and added to the category in that timeframe. See methodology in appendix for more details.

## Marketing Product Insights • Most Visited New Products

Rank	Product	Main Category
1	WebinarKit	<u>Webinar</u>
2	SuperBuzz	Other Marketing
3	useArtemis	<u>Lead Intelligence</u>
4	<b>ж</b> ерро	A/B Testing
5	套 copymatic	Content Creation
6	Vidon.ai	Content Creation
7	5 Flick	Social Media Management
8	Circle	Online Community Management
9	<b>W</b> Prolific	<u>User Research</u>
10	WhatsTool BUSINESS	Other Marketing

The most visited new Marketing products reinforce the trends observed in fastest-growing Marketing categories, underscoring buyers' increasing desire to efficiently understand and engage with customers.

Looking to host webinars, create content, and understand lead and product data, marketers are researching new tools across these categories to improve their results.





## The Security Landscape

The democratization and optimization of security technologies is helping businesses of all sizes enable better security postures and strategies globally.

While there is a valid financial reason for organizations to re-evaluate their overall investments, cybersecurity is one area that should be exempt from a knee jerk reduction. Focus on optimizing and operationalizing your resources and using market and industry insights to vector your resources into what matters most."

**Dr. Chase Cunningham** 

VP, Security Market Research

#### 112

Total security categories

1,880

Total security vendors

3,008

Total security products

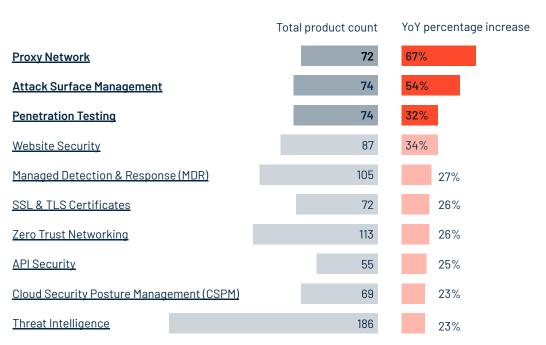
80,622

Total security reviews



## Security Category Insights • Urgency to detect & defend against threats spurs security software growth

## 10 fastest-growing Security categories



Organizations are moving away from traditional perimeter-based security and adopting zero-trust principles that require continuous verification of user identities and strict access controls. leading to the development of innovative security tools and practices to enforce these principles effectively.

The fastest growing Security category, Proxy Networks, helps avoid bot detection and mask repeat visitors with new IPs. Attack Surface Management is a growing category as well, as organizations' attack surfaces continue to expand via devices, networks, applications and various cloud models.

<sup>&</sup>quot;Percent increase" calculates how much the category grew between Sept. 1, 2022 and Sept. 1, 2023, based on new product profiles created on G2 and added to the category in that timeframe. See methodology in appendix for more details.

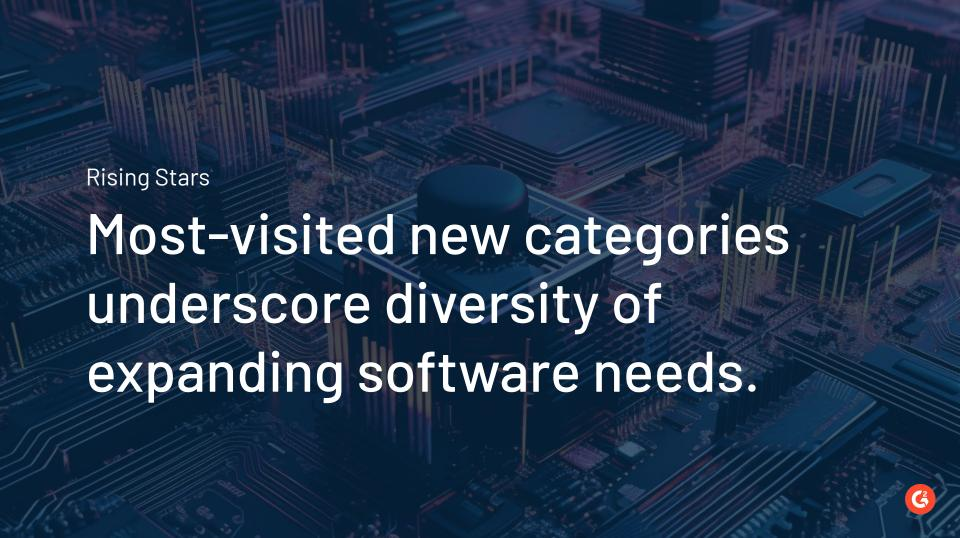
## **Security Product Insights • Most Visited New Products**

Rank	Product	Main Category
1	ASocks	Proxy Network
2	Semgrep	Software Composition Analysis
3	E Tab	Browser Isolation
4	<b>DNSSense</b>	DNS Security Solutions
5	SECURITY SECURITY	Identity Threat Detection and Response (ITDR)
6	EVOLVE Darwin Attack®	<u>Vulnerability Scanner</u>
7	Wire VPN	Business VPN
8	Guardz.	<u>Cloud Data Security</u>
9	WIREGUARD	Business VPN
10	Randori	Attack Surface Management

The fastest growing Security category, <u>Proxy Networks</u>, hosts the most visited new product in the category as well: ASocks Residential Proxies. Semgrep, the open-source static code tool, follows in second.

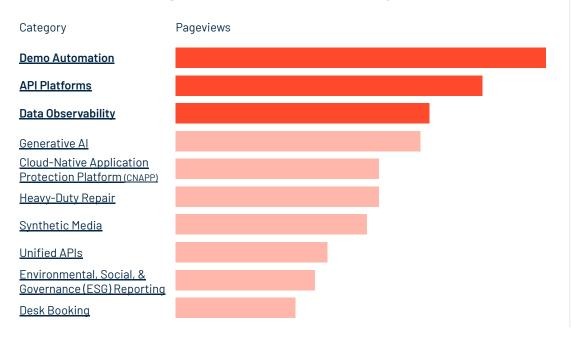
Challenged to effectively deliver security and phishing training to employees at scale, companies are turning to <u>Browser Isolation</u> tools – like IE Tab – to enforce security policies across multiple remote endpoints.







### Top 10 new categories with the most buyer traffic on G2



Looking at G2's newest categories created within the past year with the highest traffic reveals that businesses are looking for solutions to automate sales processes (<u>Demo Automation</u>), manage data and APIs (<u>API Platforms</u>, <u>Unified APIs</u>, <u>Data Observability</u>), and implement AI for content generation (<u>Generative AI</u>, <u>Synthetic Media</u>).

## **Key Takeaways**

1

The software industry has witnessed exponential growth in the past five years due to elevated digital reliance, wider adoption of cloud computing and SaaS, and significant advancements in Al and ML.

2

Al-powered features and capabilities are fueling growth across the B2B software landscape as more and more vendors add true Al capabilities to their products.

3

The growing demand for high-quality and engaging content has increased the need for Al-enabled design tools.

4

The dynamics of the human resources industry have shifted towards quality-driven job growth, which is enabled by Al-facilitated platforms for talent marketplace and intelligence.

5

The marketing landscape has evolved, with a trend towards 'one-stop shop' solutions that allow marketers to efficiently focus on multiple segments and channels.

6

Indiscriminately cutting security technology budgets carries risk, so businesses should look to optimize their resources and apply market insights to channel their resources effectively.



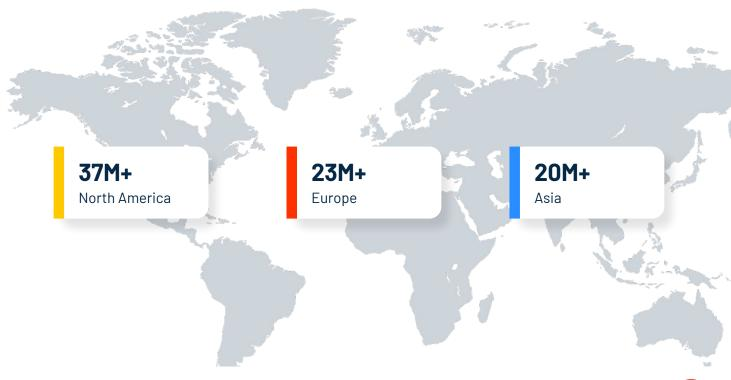
80 million+ global annual software buyers

150k+ products and services across 2,100+ categories

2M+ B2B user reviews that are authenticated and trusted

\$257M VC funds raised from leading investors

# G2.com Marketplace activity yields unparalleled insight into the dynamics shaping B2B software and services





# G2 offers buyers valuable insight into the real experience of their peers with over 2 million B2B software and services reviews



## About this report

G2's State of Software Report examines trends from its B2B software marketplace, based on proprietary data across 2 million+ trusted reviews, 150,000+ products and services, 2,000+ categories, and 80 million annual visitors. Insights are based on data analysis from September 2022 - September 2023 unless otherwise noted, to reflect trends over the past year observed on G2.

- Report authors include: Shaun Bishop, Victoria Blackwell, Chase Cunningham, Jenny Gardynski, Stephanie Graham, Jeffrey Lin, Matthew Miller, Priya Patel, Grace Savides, Chris Voce
- Report contributors include: Daniella Alscher, Sarah Reks, Mike Puglielli

Visit research.G2.com to learn more.



## About G2

G2 is the world's largest and most trusted software marketplace. More than 80 million people annually — including employees at all Fortune 500 companies — use G2 to make smarter software decisions based on authentic peer reviews. Thousands of software and services companies of all sizes partner with G2 to build their reputation and grow their business — including Salesforce, HubSpot, Zoom, and Adobe.

To learn more about where you go for software, visit **www.G2.com** and follow us on **LinkedIn**.